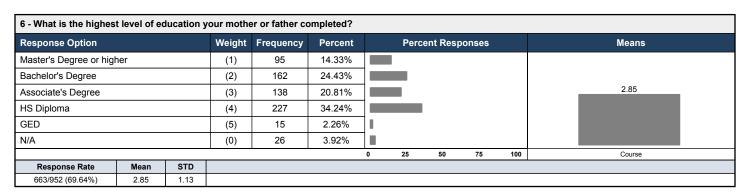


2 - Are you?											
Response Option			Weight	Frequency	Percent		Perc	ent Resp	onses		Means
Married			(1)	248	37.58%						1.62
Single			(2)	412	62.42%						
						0	25	50	75	100	Course
Response Rate	Mean	STD									
660/952 (69.33%)	1.62	0.48									

3 - Ethnic group:											
Response Option			Weight	Frequency	Percent		Perce	ent Resp	onses		Means
Black or African Americ	can		(1)	210	31.72%						
Native American			(2)	1	0.15%						
Caucasian or White			(3)	420	63.44%						
Hispanic			(4)	8	1.21%	ı					
Pacific Islander			(5)	0	0.00%	1					2.49
Asian			(6)	16	2.42%						
Other			(7)	7	1.06%	1					
						0	25	50	75	100	Course
Response Rate	Mean	STD									
662/952 (69.54%)	2.49	1.19									

4 - What is your gend	ler?										
Response Option			Weight	Frequency	Percent		Perc	ent Resp	onses		Means
Female			(1)	575	87.52%						4.40
Male			(2)	82	12.48%						1.12
						0	25	50	75	100	Course
Response Rate	Mean	STD									
657/952 (69.01%)	1.12	0.33									

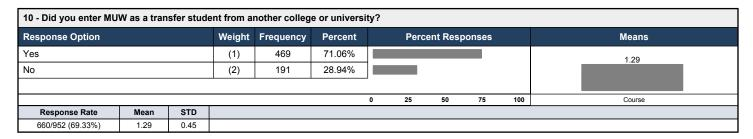
5 - Your degree:											
Response Option			Weight	Frequency	Percent		Perc	ent Resp	onses		Means
Associate's Degree			(1)	49	7.38%						
Bachelor's Degree			(2)	561	84.49%						2.01
Master's Degree			(3)	51	7.68%						
Doctorate			(4)	3	0.45%	1					
						0	25	50	75	100	Course
Response Rate	Mean	STD									
664/952 (69.75%)	2.01	0.41									



7 - What College is ye											
Response Option			Weight	Frequency	Percent		Perce	nt Res	ponses		Means
Arts & Sciences	•		(1)	95	14.33%						3.09
Business & Profession	al Studies		(2)	115	17.35%		l				
Education & Human S	ciences		(3)	89	13.42%						
Nursing & Speech Lan	guage Patho	logy	(4)	364	54.90%						
						0	25	50	75	100	Course
Response Rate	Mean	STD			•	<u> </u>		<u> </u>		<u> </u>	
663/952 (69.64%)	3.09	1.14									

8 - What was your pri	mary status	at MUW?	•								
Response Option			Weight	Frequency	Percent		Perc	ent Resp	onses		Means
Residence Hall Studen	t		(1)	74	11.16%						2.39
Commuter Student			(2)	255	38.46%						
Off Campus- Online St	udent		(3)	334	50.38%						
			•			0	25	50	75	100	Course
Response Rate	Mean	STD									
663/952 (69.64%)	2.39	0.68									

Response Option	Weight	Frequency	Percent		Percent Responses	Means
Accounting	(1)	11	1.65%	I		
Art Teacher Education	(2)	2	0.30%	1		
Biology	(3)	14	2.11%	ı		
Business Admin. (includes GB, MGT, MKT, MIS)	(4)	72	10.83%			
Business Admin Master's	(5)	2	0.30%	1		
hemistry	(6)	2	0.30%			
ommunication	(7)	12	1.80%	ı		
ulinary Arts	(8)	17	2.56%			
Culinology	(9)	0	0.00%	Ī		
urriculum & Instruction (Differentiated struction)	(10)	0	0.00%			
ducational Leadership-Master's	(11)	2	0.30%			
lementary Education	(12)	18	2.71%			
nglish	(13)	10	1.50%	1		
amily Studies	(14)	2	0.30%	1		
ine Arts (Graphic Design, Studio Art, 'heater)	(15)	12	1.80%	ı		
ine Arts (Creative Writing) - Master's	(16)	1	0.15%	1		
eneral Studies	(17)	11	1.65%	ı		
ifted Education - Master's	(18)	2	0.30%			
inesiology	(19)	25	3.76%			
ealth Education- Master's	(20)	5	0.75%	ı		
story	(21)	3	0.45%	1		
terdisciplinary	(22)	2	0.30%			
gal Studies	(23)	13	1.95%	ı		
S Arts in Teaching	(24)	0	0.00%	1		
lathematics	(25)	4	0.60%	1		
usic	(26)	7	1.05%	1		
ursing	(27)	325	48.87%			
nysical Science	(28)	0	0.00%	1		
hysical Theater- Master's	(29)	1	0.15%	1		
olitical Science	(30)	2	0.30%	1		
ofessional Studies (GB, LGL, HRM, MIS)	(31)	5	0.75%	ı		
sychology	(32)	16	2.41%			
ublic Health Education	(33)	44	6.62%			
blic Safety Administration	(34)	0	0.00%	1		
eading Literacy - Master's	(35)	4	0.60%	ı		
ocial Science	(36)	1	0.15%	1		
panish	(37)	0	0.00%	1		
peech Language Pathology	(38)	32	4.81%			
Vomen's Studies	(39)	2	0.30%	1		



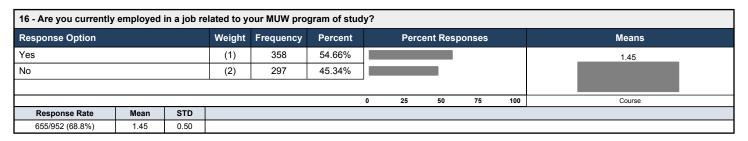
11 - If you answered y	es to the p	revious qu	uestion, w	hat type of in	stitution did	you tra	nsfer f	rom?			
Response Option			Weight	Frequency	Percent		Perce	ent Resp	onses		Means
Two year institution			(1)	405	84.55%						445
Four year institution			(2)	74	15.45%						1.15
						0	25	50	75	100	Course
Response Rate	Mean	STD									
479/952 (50.32%)	1.15	0.36		·							

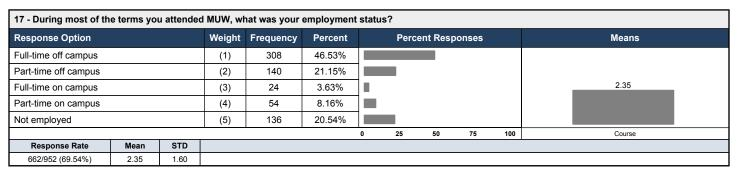
12 - During most of th	e terms you	u attended	MUW, yo	ur student st	atus was:						
Response Option			Weight	Frequency	Percent		Perce	ent Resp	onses		Means
Full-time (Undergrad 12 Graduate 9 hrs. or more		re;	(1)	642	96.83%						1.03
Part-time (Undergrad le Graduate less than 9 hi		nrs;	(2)	21	3.17%						
						0	25	50	75	100	Course
Response Rate	Mean	STD									
663/952 (69.64%)	1.03	0.18									

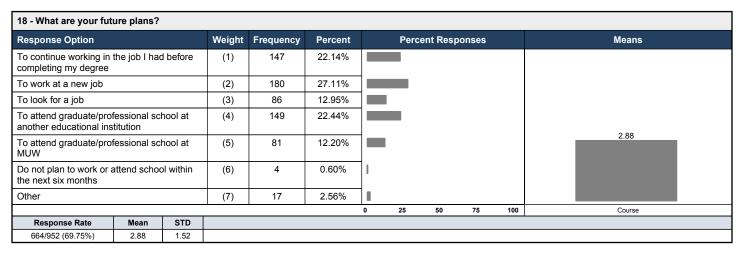
13 - While attending N	IUW, when	did you ta	ke most c	of your course	es?						
Response Option			Weight	Frequency	Percent		Perce	ent Res	ponses		Means
During the day			(1)	308	46.53%						2.04
During the evening			(2)	17	2.57%						
Online			(3)	337	50.91%						
						0	25	50	75	100	Course
Response Rate	Mean	STD					<u> </u>		<u> </u>		
662/952 (69.54%)	2.04	0.99									

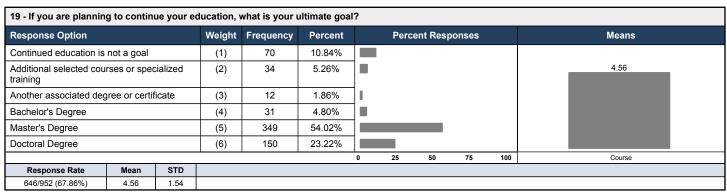
14 - While attending N	/IUW, when	would yo	u have pre	ferred to take	most of yo	ur co	urses?				
Response Option			Weight	Frequency	Percent		Perc	ent Resp	onses		Means
During the day			(1)	310	46.97%						2.03
During the evening			(2)	18	2.73%						
Online			(3)	332	50.30%						
						0	25	50	75	100	Course
Response Rate	Mean	STD	<u> </u>				<u> </u>	<u> </u>			
660/952 (69.33%)	2.03	0.99									

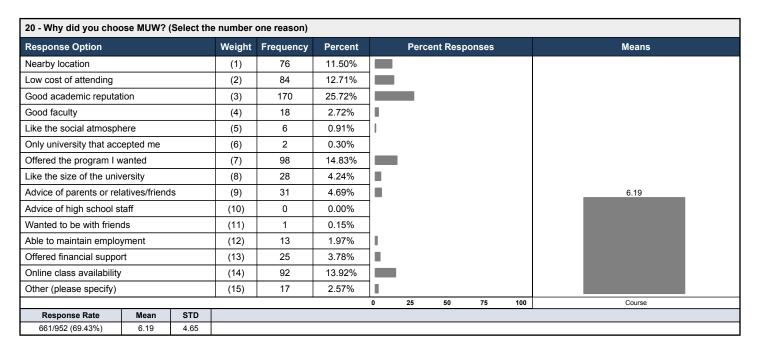
15 - For your degree,	if you were	required	to take an	online class	would you h	ave pre	eferred	to take a	ın on-car	npus s	ection instead?
Response Option			Weight	Frequency	Percent		Perc	ent Resp	onses		Means
Yes			(1)	162	24.43%						1.70
No			(2)	386	58.22%						
N/A			(0)	115	17.35%						
			•			0	25	50	75	100	Course
Response Rate	Mean	STD									
663/952 (69.64%)	1.70	0.46									







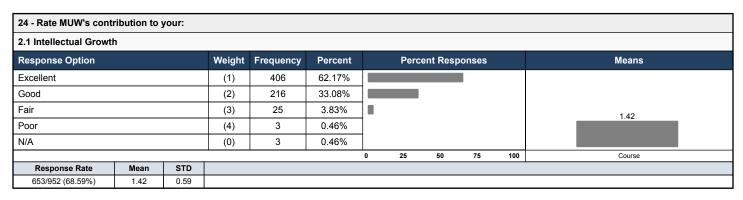




21 - Do you know wha	21 - Do you know what Title IX means?													
Response Option			Weight	Frequency	Percent		Perc	ent Res _l	oonses		Means			
Yes			(1)	513	77.73%						1.22			
No			(2)	147	22.27%						1.22			
						0	25	50	75	100	Course			
Response Rate	Mean	STD												
660/952 (69.33%)	1.22	0.42												

22 - Are you aware th	at MUW has	a sexual	miscondu	ıct policy?							
Response Option			Weight	Frequency	Percent		Perce	ent Res	ponses		Means
Yes			(1)	642	97.57%						
No			(2)	16	2.43%						1.02
				,							
						0	25	50	75	100	Course
Response Rate	Mean	STD									
658/952 (69.12%)	1.02	0.15	•				•		•		

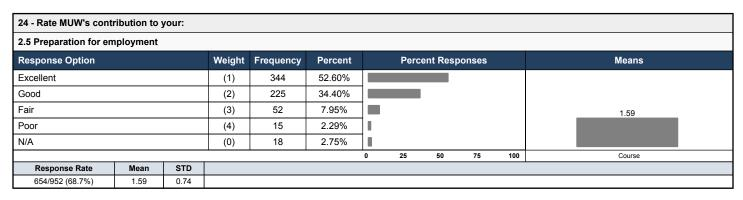
23 - Are you aware of	how to file	a sexual r	nisconduc	t report?							
Response Option	· · · ·			Frequency	Percent		Perc	ent Res	oonses		Means
Yes			(1)	543	82.40%						1.10
No			(2)	116	17.60%						1.18
						0	25	50	75	100	Course
Response Rate	Mean	STD									
659/952 (69.22%)	1.18	0.38									



24 - Rate MUW's cont	ribution to	your:									
2.2 Interpersonal (soc	ial) skills										
Response Option			Weight	Frequency	Percent		Perce	nt Resp	onses		Means
Excellent			(1)	327	50.15%						
Good			(2)	245	37.58%						
Fair			(3)	50	7.67%						1.59
Poor			(4)	8	1.23%	1					
N/A			(0)	22	3.37%						
			ı			0	25	50	75	100	Course
Response Rate	Mean	STD					•				
652/952 (68.49%)	1.59	0.69									

24 - Rate MUW's cont	ribution to y	our:									
2.3 Leadership develo	pment										
Response Option			Weight	Frequency	Percent		Perce	ent Res	ponses		Means
Excellent			(1)	360	55.30%						
Good			(2)	228	35.02%						
Fair			(3)	45	6.91%						1.54
Poor			(4)	10	1.54%	ı					
N/A			(0)	8	1.23%	1					
						0	25	50	75	100	Course
Response Rate	Mean	STD									
651/952 (68.38%)	1.54	0.69									

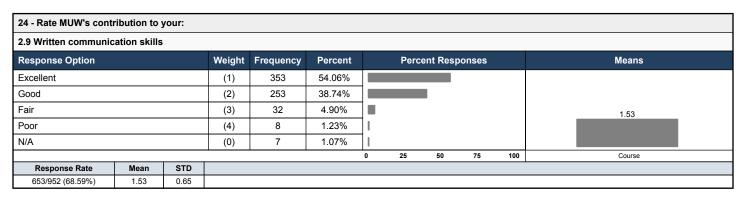
24 - Rate MUW's cont	ribution to	our:													
2.4 Involvement in co	Involvement in community service sponse Option Weight Frequency Percent Percent Responses Means														
Response Option					Percent		Perce	nt Resp	onses		Means				
Excellent			(1)	280	43.08%										
Good			(2)	226	34.77%										
Fair			(3)	81	12.46%						1.73				
Poor			(4)	19	2.92%										
N/A			(0)	44	6.77%										
			ı			0	25	50	75	100	Course				
Response Rate	Mean	STD						·							
650/952 (68.28%)	1.73	0.81													



24 - Rate MUW's cont	ribution to	your:									
2.6 Preparation for fu	rther educa	tion in so	me profes	sional, scient	ific, or scho	larly fi	ield				
Response Option			Weight	Frequency	Percent		Perce	ent Res	oonses		Means
Excellent			(1)	363	55.59%						
Good			(2)	228	34.92%						
Fair			(3)	34	5.21%						1.53
Poor			(4)	15	2.30%	ı					
N/A			(0)	13	1.99%	ı					
			ı	'		0	25	50	75	100	Course
Response Rate	Mean	STD					•		•		
653/952 (68.59%)	1.53	0.70									

24 - Rate MUW's cont	ribution to	your:									
2.7 General knowledg	e of differe	nt areas o	f study								
Response Option			Weight	Frequency	Percent		Perc	ent Res	ponses		Means
Excellent			(1)	340	52.23%						
Good			(2)	243	37.33%						
Fair			(3)	41	6.30%						1.56
Poor			(4)	10	1.54%	ı					
N/A			(0)	17	2.61%						
						0	25	50	75	100	Course
Response Rate	Mean	STD									
651/952 (68.38%)	1.56	0.69	·	·							

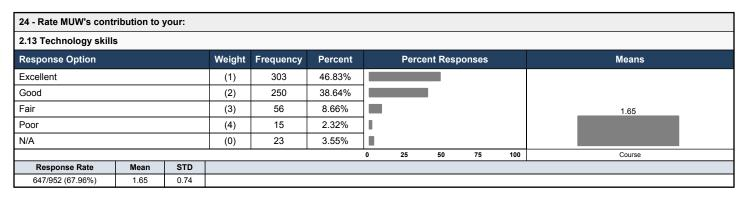
24 - Rate MUW's cont	ribution to	our:									
2.8 Exposure to art, li			a and oth	er cultural ev	ents						
Response Option			Weight	Frequency	Percent		Perc	ent Resp	onses		Means
Excellent			(1)	286	43.87%						
Good			(2)	215	32.98%						
Fair			(3)	67	10.28%						1.67
Poor			(4)	14	2.15%						
N/A			(0)	70	10.74%						
			1			0	25	50	75	100	Course
Response Rate	Mean	STD									
652/952 (68.49%)	1.67	0.77									



24 - Rate MUW's con	tribution to	your:													
2.10 Oral communica	0 Oral communication skills														
Response Option			Weight	Frequency	Percent		Perce	ent Resp	onses		Means				
Excellent			(1)	344	52.76%										
Good			(2)	244	37.42%			1							
Fair			(3)	40	6.13%						1.55				
Poor			(4)	8	1.23%	ı									
N/A			(0)	16	2.45%										
						0	25	50	75	100	Course				
Response Rate	Mean	STD					·								
652/952 (68.49%)	1.55	0.67													

24 - Rate MUW's cont	ribution to	our:									
2.11 Understanding o	f the scient	ific metho	d								
Response Option			Weight	Frequency	Percent		Perc	ent Res	ponses		Means
Excellent			(1)	308	47.24%						
Good			(2)	239	36.66%						
Fair			(3)	58	8.90%						1.62
Poor			(4)	9	1.38%	ı					
N/A			(0)	38	5.83%						
						0	25	50	75	100	Course
Response Rate	Mean	STD									
652/952 (68.49%)	1.62	0.72									

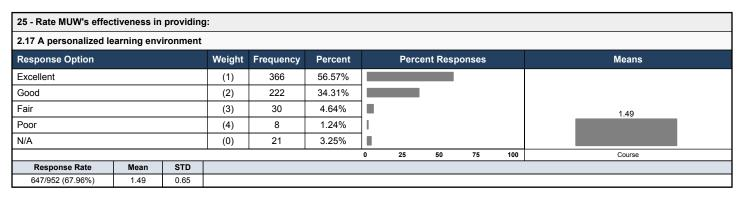
24 - Rate MUW's cont	ribution to	your:									
2.12 Awareness of ot	ner philoso _l	phies, cult	ures, and	ways of life							
Response Option			Weight	Frequency	Percent		Perce	nt Resp	onses		Means
Excellent			(1)	316	48.47%						
Good			(2)	259	39.72%			l			
Fair			(3)	48	7.36%						1.61
Poor			(4)	11	1.69%	ı					
N/A			(0)	18	2.76%						
						0	25	50	75	100	Course
Response Rate	Mean	STD					·	·			
652/952 (68.49%)	1.61	0.70									



25 - Rate MUW's effect	tiveness in	providing	j:								
2.14 Instruction in yo	ur major										
Response Option			Weight	Frequency	Percent		Perc	ent Res	oonses		Means
Excellent			(1)	416	63.71%						
Good			(2)	212	32.47%						
Fair			(3)	17	2.60%						1.40
Poor			(4)	5	0.77%	ı					1.40
N/A			(0)	3	0.46%						
						0	25	50	75	100	Course
Response Rate	Mean	STD					•			·	
653/952 (68.59%)	1.40	0.58									

25 - Rate MUW's effect	tiveness in	providing	j:								
2.15 Quality faculty-s	tudent inter	action									
Response Option			Weight	Frequency	Percent		Perc	ent Res	ponses		Means
Excellent			(1)	410	62.88%						
Good			(2)	200	30.67%						
Fair			(3)	27	4.14%						1.43
Poor			(4)	9	1.38%	1					1.40
N/A			(0)	6	0.92%	1					
						0	25	50	75	100	Course
Response Rate	Mean	STD									
652/952 (68.49%)	1.43	0.64									

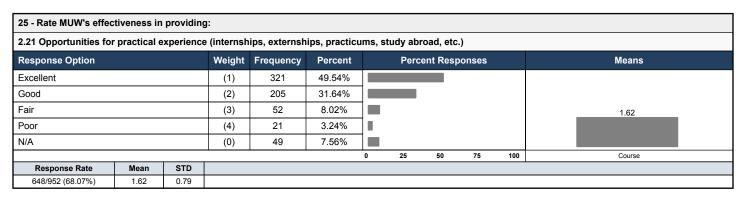
25 - Rate MUW's effect	ctiveness in	providing	j:								
2.16 Instruction in ge	neral educa	tion									
Response Option			Weight	Frequency	Percent		Perce	ent Resp	onses		Means
Excellent			(1)	358	54.74%						
Good			(2)	231	35.32%						
Fair			(3)	39	5.96%						1.50
Poor			(4)	3	0.46%	1					
N/A			(0)	23	3.52%						
			•			0	25	50	75	100	Course
Response Rate	Mean	STD					<u> </u>	<u> </u>			
654/952 (68.7%)	1.50	0.63									



25 - Rate MUW's effect	ctiveness in	providing	j:								
2.18 Quality of instru	ction in onli	ne course	s compar	ed to traditior	nal classroo	m sett	ing				
Response Option			Weight	Frequency	Percent		Perce	ent Res	oonses		Means
Excellent			(1)	336	51.77%						
Good			(2)	236	36.36%						
Fair			(3)	42	6.47%						1.57
Poor			(4)	13	2.00%	ı					
N/A			(0)	22	3.39%						
			•			0	25	50	75	100	Course
Response Rate	Mean	STD									
649/952 (68.17%)	1.57	0.71									

25 - Rate MUW's effect	ctiveness in	providing	j:									
2.19 Undergraduate r	esearch opp	ortunities	5									
Response Option			Weight	Frequency	Percent		Perc	ent R	espo	nses		Means
Excellent			(1)	295	45.18%							
Good			(2)	225	34.46%							
Fair			(3)	49	7.50%							1.64
Poor			(4)	18	2.76%							
N/A			(0)	66	10.11%							
						0	25	50		75	100	Course
Response Rate	Mean	STD										
653/952 (68.59%)	1.64	0.76										

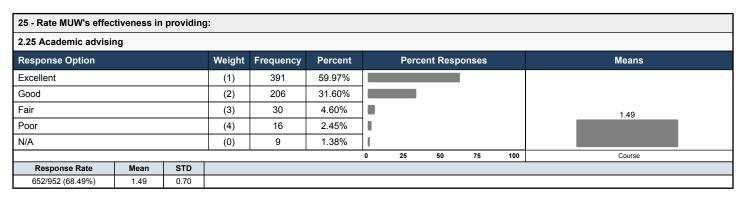
25 - Rate MUW's effec	ctiveness in	providing	j:								
2.20 Service learning	(applied cl	ass conte	nt to ident	ified commu	nity problem	s)					
Response Option			Weight	Frequency	Percent		Perc	ent Resp	onses		Means
Excellent			(1)	330	51.00%						
Good			(2)	220	34.00%						
Fair			(3)	46	7.11%						1.57
Poor			(4)	11	1.70%	ı					
N/A			(0)	40	6.18%						
						0	25	50	75	100	Course
Response Rate	Mean	STD	·	·			·			·	
647/952 (67.96%)	1.57	0.71									



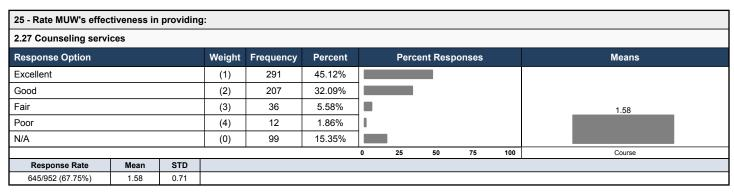
25 - Rate MUW's effect	ctiveness in	providing	j :								
2.22 Awareness of glo	obal issues										
Response Option			Weight	Frequency	Percent		Perce	ent Resp	onses		Means
Excellent			(1)	276	42.40%						
Good			(2)	235	36.10%						
Fair			(3)	79	12.14%						1.75
Poor			(4)	21	3.23%						
N/A			(0)	40	6.14%						
			•			0	25	50	75	100	Course
Response Rate	Mean	STD									
651/952 (68.38%)	1.75	0.81									

25 - Rate MUW's effect	5 - Rate MUW's effectiveness in providing:													
2.23 Awareness of na	tional issue	s												
Response Option			Weight	Frequency	Percent		Perc	ent Res	ponses		Means			
Excellent			(1)	288	44.24%									
Good			(2)	239	36.71%									
Fair			(3)	71	10.91%						1.71			
Poor			(4)	19	2.92%									
N/A			(0)	34	5.22%									
						0	25	50	75	100	Course			
Response Rate	Mean	STD												
651/952 (68.38%)	1.71	0.79												

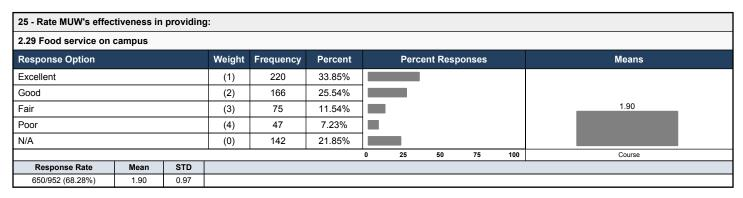
25 - Rate MUW's effec	tiveness in	providing	j:								
2.24 An engaging lear	rning enviro	nment									
Response Option			Weight	Frequency	Percent		Perce	nt Res	onses		Means
Excellent			(1)	350	53.76%						
Good			(2)	244	37.48%						
Fair			(3)	36	5.53%						1.53
Poor			(4)	7	1.08%	1					
N/A			(0)	14	2.15%	ı					
			L			0	25	50	75	100	Course
Response Rate	Mean	STD	·	·						·	
651/952 (68.38%)	1.53	0.65									



2.26 Career services										
Response Option		Weight	Frequency	Percent		Perc	ent Resp	onses		Means
Excellent		(1)	291	44.70%						
Good		(2)	212	32.57%						
air		(3)	53	8.14%						1.66
Poor		(4)	20	3.07%						
N/A		(0)	75	11.52%						
			'		0	25	50	75	100	Course



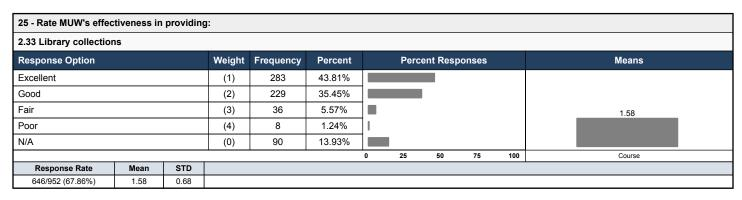
25 - Rate MUW's effect	tiveness in	providing	j:								
2.28 Services for con	muter stud	ents (awa	reness of	campus even	ts, lounges,	etc.)					
Response Option			Weight	Frequency	Percent		Perc	ent Resp	onses		Means
Excellent			(1)	255	39.35%						
Good			(2)	202	31.17%						
Fair			(3)	61	9.41%						1.73
Poor			(4)	24	3.70%						
N/A			(0)	106	16.36%						
			1			0	25	50	75	100	Course
Response Rate	Mean	STD		·			, and the second	·			
648/952 (68.07%)	1.73	0.83									



25 - Rate MUW's effect	ctiveness in	providing):								
2.30 Academic suppo	rt services	(e.g. math	, reading,	and writing la	abs; tutorial	suppo	ort; and	remedia	courses	s)	
Response Option		Frequency	Percent		Perc	ent Res	onses		Means		
Excellent			(1)	274	42.41%						
Good			(2)	211	32.66%						
Fair			(3)	36	5.57%						1.56
Poor			(4)	4	0.62%	1					
N/A			(0)	121	18.73%						
			•			0	25	50	75	100	Course
Response Rate	Mean	STD									
646/952 (67.86%)	1.56	0.66									

25 - Rate MUW's effec	ctiveness in	providing	j:								
2.31 Registration											
Response Option			Weight	Frequency	Percent		Perce	ent Res	ponses		Means
Excellent			(1)	342	52.78%						
Good			(2)	253	39.04%						
Fair			(3)	35	5.40%						1.55
Poor			(4)	9	1.39%	1					
N/A			(0)	9	1.39%	1					
			•			0	25	50	75	100	Course
Response Rate	Mean	STD									
648/952 (68.07%)	1.55	0.67									

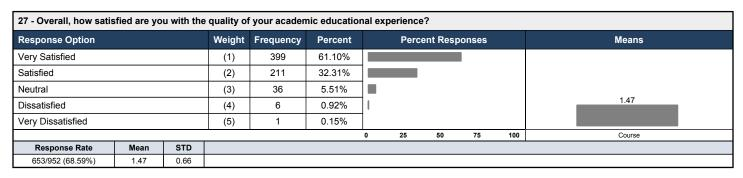
25 - Rate MUW's effect	ctiveness in	providing	j:								
2.32 Campus sponso	red recreati	onal activ	ities								
Response Option			Weight	Frequency	Percent		Perc	ent Resp	onses		Means
Excellent			(1)	268	41.42%						
Good			(2)	192	29.68%						
Fair			(3)	35	5.41%						1.57
Poor			(4)	8	1.24%	ı					
N/A			(0)	144	22.26%						
			ı			0	25	50	75	100	Course
Response Rate	Mean	STD		·			·		·		
647/952 (67.96%)	1.57	0.69									

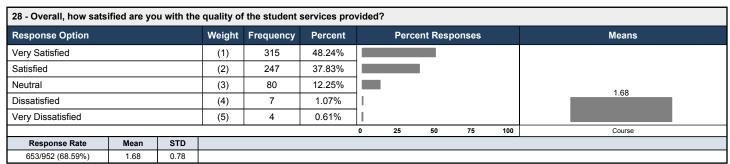


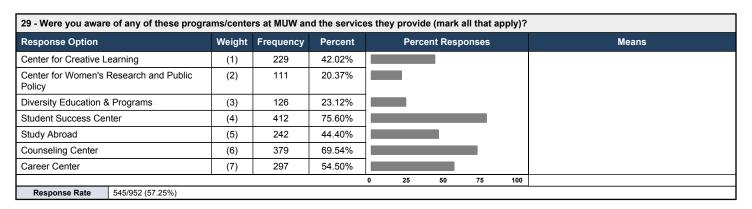
25 - Rate MUW's effe	ctiveness in	providing	j:								
2.34 My present attitu	ide toward r	ny degree	major								
Response Option			Weight	Frequency	Percent		Perc	ent Resp	onses		Means
Excellent			(1)	420	64.52%						
Good			(2)	197	30.26%						
Fair			(3)	24	3.69%						1.41
Poor			(4)	6	0.92%	1					1.41
N/A			(0)	4	0.61%	1					
			1	'		0	25	50	75	100	Course
Response Rate	Mean	STD					•	•	•		
651/952 (68.38%)	1.41	0.61									

2.35 My overall colleg	jiate experie	ence									
Response Option			Weight	Frequency	Percent		Perc	ent Resp	onses		Means
Excellent			(1)	370	57.36%						
Good			(2)	227	35.19%						
Fair			(3)	37	5.74%						1.49
Poor			(4)	5	0.78%	ı					
N/A			(0)	6	0.93%	I					
				'		0	25	50	75	100	Course
Response Rate	Mean	STD									
645/952 (67.75%)	1.49	0.64									

26 - How many extra-	curricular a	ctivities (S	SGA, Soci	al Clubs, etc.)	were you ir	volve	in?				
Response Option			Weight	Frequency	Percent		Perc	ent Resp	onses		Means
None			(1)	364	55.74%						
1 to 3			(2)	251	38.44%						
4 to 6			(3)	25	3.83%						1.52
7 or more			(4)	13	1.99%						
			•			0	25	50	75	100	Course
Response Rate	Mean	STD	<u> </u>		•		<u> </u>				
653/952 (68.59%)	1.52	0.67									

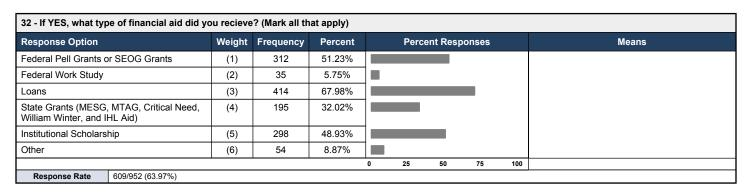


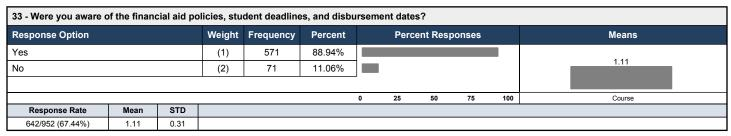




30 - Do you plan to jo	30 - Do you plan to join the MUW Alumni Association?													
Response Option			Weight	Frequency	Percent		Perce	ent Res	ponses		Means			
Yes			(1)	417	64.45%						1.36			
No			(2)	230	35.55%									
						0	25	50	75	100	Course			
Response Rate	Mean	STD												
647/952 (67.96%)	1.36	0.48												

31 - Did you receive a	31 - Did you receive any financial assistance while attending MUW?												
Response Option			Weight	Frequency	Percent		Perc	ent Resp	onses		Means		
Yes			(1)	596	92.12%								
No			(2)	51	7.88%						1.08		
						0	25	50	75	100	Course		
Response Rate	Mean	STD											
647/952 (67.96%)	1.08	0.27											





34 - Overall, how wou	4 - Overall, how would you rate the financial aid process (from application to receipt of funds)													
Response Option			Weight	Frequency	Percent		Perc	ent Res	ponses		Means			
Excellent			(1)	281	43.43%									
Good			(2)	249	38.49%									
Fair			(3)	71	10.97%						1.70			
Poor			(4)	12	1.85%	ı								
N/A			(0)	34	5.26%									
			•			0	25	50	75	100	Course			
Response Rate	Mean	STD												
647/952 (67.96%)	1.70	0.75												

35 - Overall, how wou applying for graduation					g updating _l	person	al/acad	lemic inf	ormation	, addin	g/dropping classes, degree audit processing,
Response Option		Weight	Frequency	Percent		Perc	ent Res	oonses		Means	
Excellent			(1)	331	50.84%						
Good			(2)	270	41.47%						
Fair			(3)	40	6.14%						1.58
Poor			(4)	10	1.54%	ı					
						0	25	50	75	100	Course
Response Rate	Mean	STD									
651/952 (68.38%)	1.58	0.68									